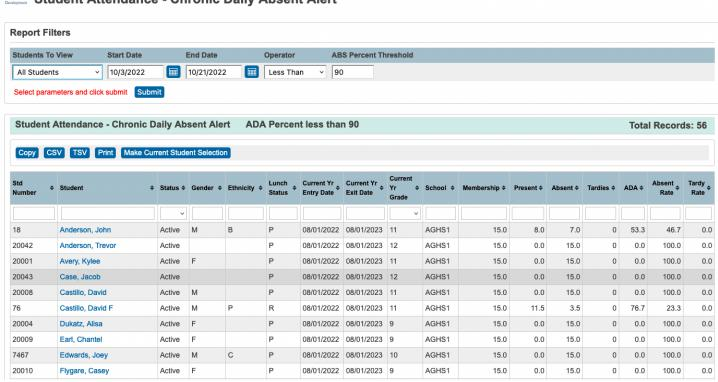
PSCB DEV Pro Custom Reports (Attendance)

Student Attendance

Student Attendance - Chronic Daily Absent Alert

PSCB Student Attendance - Chronic Daily Absent Alert



Student Attendance - Daily Absent/ADA Summary Totals

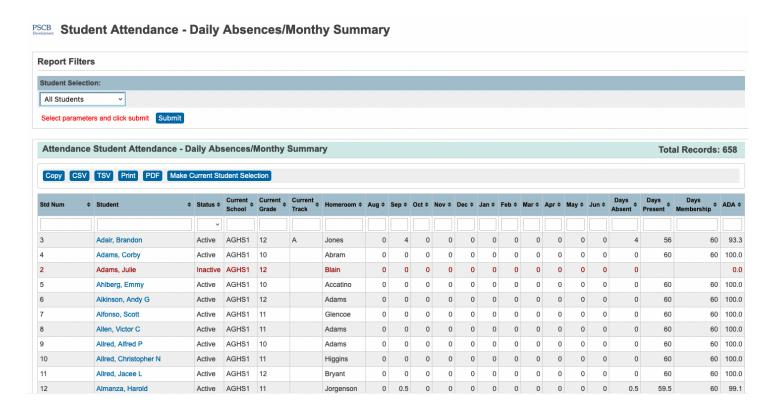
PSCB School Attendance - Daily Attendance Metrics Report Filters Students To View Start Date **End Date** All Students 10/3/2022 10/21/2022 Select parameters and click submit Submit **Daily Attendance Metrics (Grade Level)** 10/3/2022 - 10/21/2022 **Total Records: 5** Copy CSV TSV Print PDF AGHS1 Grade 09 2,055.0 1,865.5 189.5 90.8 9.2 AGHS1 Grade 10 1.830.0 1,614.5 215.5 88.2 11.8 AGHS1 2,700.0 2,460.5 239.5 91.1 8.9 AGHS1 3.6 Grade 12 3.165.0 3.051.0 114.0 96.4 8,991.5

Daily Attendance Metrics (Gender) 10/3/2022 - 10/21/2022 Total Records: 5 Copy CSV TSV Print PDF							
School	♦ Gender	\$	Membership \$	Present \$	Absent \$	ADA \$	Absent Rate ≑
AGHS1			0,270.0	0,135.0	135.0	50.0	50.0
AGHS1	F		4,215.0	3,894.0	321.0	92.4	7.0
AGHS1	М		5,145.0	4,842.5	302.5	94.1	5.
AGHS1	N		0,120.0	0,120.0	0.00	100.0	0.
	Total		9,750.0	8,991.5	758.5	92.2	7.

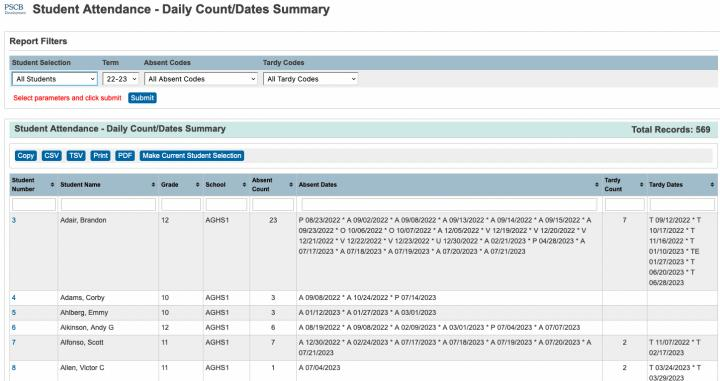
Daily Attendance Metrics (Ethnicity) 10/3/2022 - 10/21/2022 Total Records: 8								
Copy CSV TSV Print PDF								
School	Ethnicity	♦ Membership ♦	Present \$	Absent \$	ADA \$	Absent Rate		
AGHS1		0,855.0	0,147.5	707.5	17.3	82.		
AGHS1	A	1,260.0	1,260.0	000.0	100.0	0.		
AGHS1	В	1,170.0	1,163.0	007.0	99.4	0.		
AGHS1	С	2,865.0	2,836.0	029.0	99.0	1.		
AGHS1	Н	1,230.0	1,230.0	000.0	100.0	0.		
AGHS1	I	1,305.0	1,297.5	007.5	99.4	0.		
AGHS1	Р	1,065.0	1,057.5	007.5	99.3	0		
	Total	9,750.0	8,991.5	758.5	92.2	7.		

Daily Attend	lance Metrics (Low Income)	10/3/202	10/3/2022 - 10/21/2022					
Copy CSV TSV Print PDF								
School	♦ Free/Reduced	\$	Membership \$	Present \$	Absent \$	ADA \$	Absent Rate \$	
AGHS1	Free/Reduced		0,075.0	0,071.5	003.5	95.3	4.7	
AGHS1	Not Free/Reduced		9,675.0	8,920.0	755.0	92.2	7.8	
			9,750.0	8,991.5	758.5	92.2	7.8	

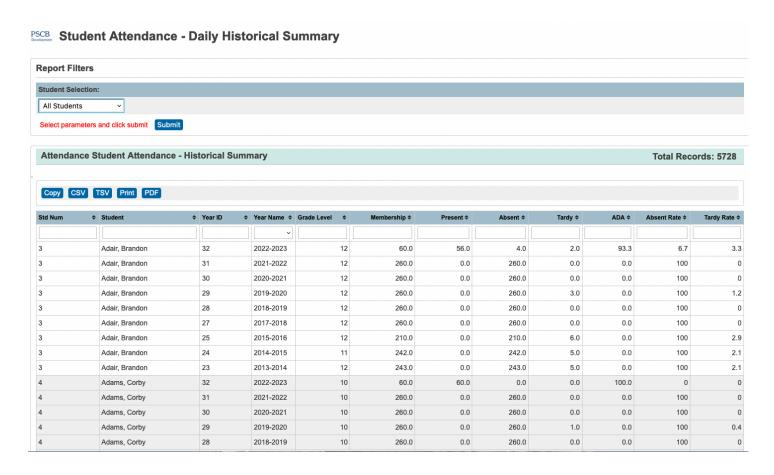
Student Attendance - Daily Absent/Monthly Summary



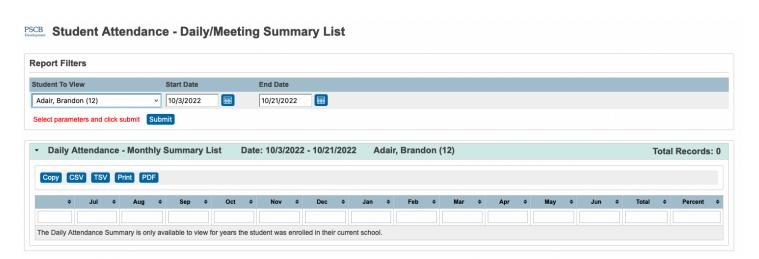
Student Attendance - Daily Dates and Count Summary

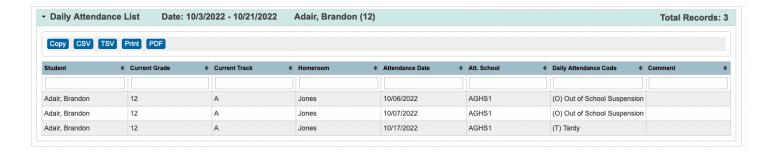


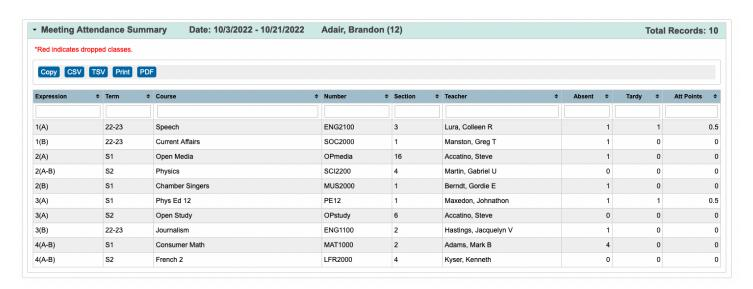
Student Attendance - Daily Historical Summary

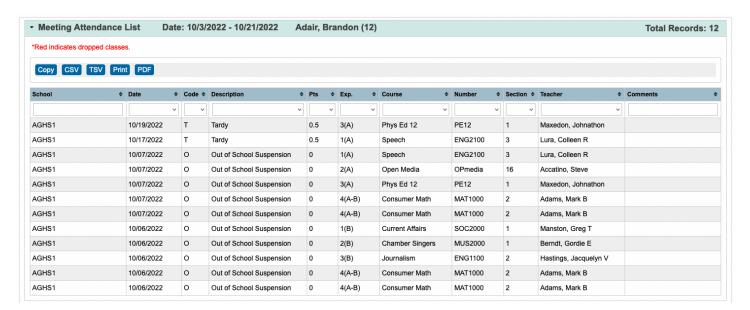


Student Attendance - Daily/Meeting Summary List









Attendance Codes Legend

=Present | A=Absent | T=Tardy | TE=Tardy Excused | P=Parent Excused | U=Unexcused | S=School Excused | I=In School Suspension | O=Out of School Suspension | X=Truant | V=Vacation | F=Field Trip |

Student Attendance - Meeting Dates and Count Summary

