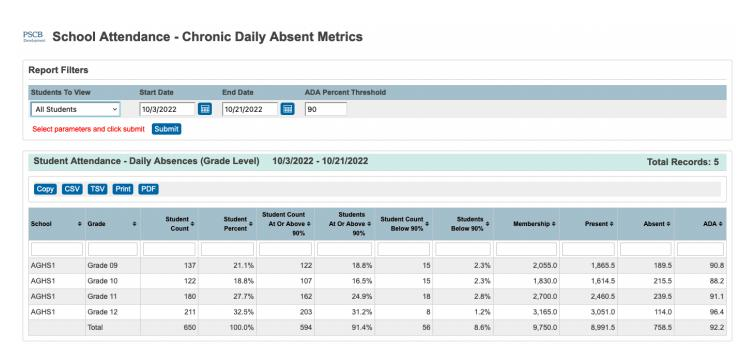
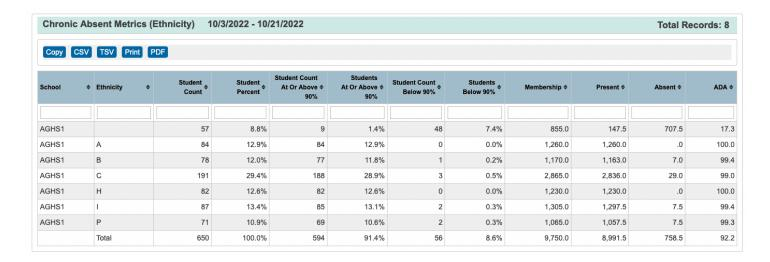
# **PSCB DEV Pro Custom Reports (Attendance)**

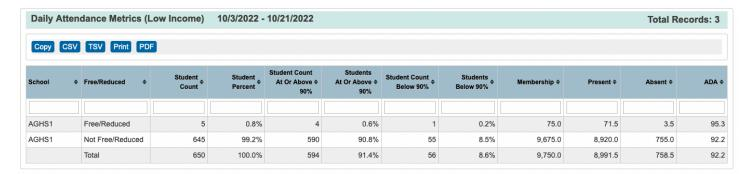
#### **School Attendance**

### **School Attendance - Chronic Daily Absent Metrics**



Chronic Absent Metrics (Gender) 10/3/2022 - 10/21/2022 Total Records: 5												
Copy CSV TSV Print PDF												
School	<b>♦</b> Gender	<b>\$</b>	Student ¢	Student Percent	Student Count At Or Above \$ 90%	Students At Or Above \$ 90%	Student Count Below 90%	Students Below 90% <sup>♦</sup>	Membership <b>≑</b>	Present <b>≑</b>	Absent ≑	ADA 4
AGHS1			18	2.8%	9	1.4%	9	1.4%	270.0	135.0	135.0	50
AGHS1	F		281	43.2%	258	39.7%	23	3.5%	4,215.0	3,894.0	321.0	92
AGHS1	M		343	52.8%	319	49.1%	24	3.7%	5,145.0	4,842.5	302.5	94
AGHS1	N		8	1.2%	8	1.2%	0	0.0%	120.0	120.0	.0	100
	Total		650	100.0%	594	91.4%	56	8.6%	9,750.0	8,991.5	758.5	92





### **School Attendance - Daily Attendance Metrics**

PSCB School Attendance - Daily Attendance Metrics



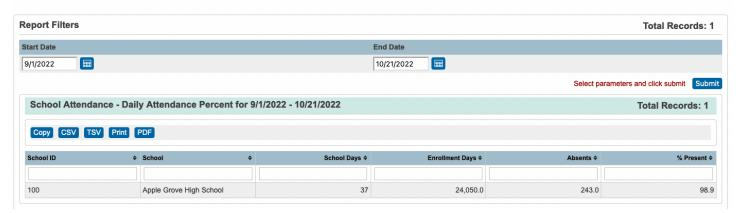
Daily Attendance Metrics (Gender) 10/3/2022 - 10/21/2022 Total Records: 5								
Copy CSV	TSV Print PDF							
School	<b>♦</b> Gender	<b>\$</b>	Membership \$	Present ≑	Absent \$	ADA \$	Absent Rate	
AGHS1			0,270.0	0,135.0	135.0	50.0	50	
AGHS1	F		4,215.0	3,894.0	321.0	92.4	7	
AGHS1	М		5,145.0	4,842.5	302.5	94.1	5	
AGHS1	N		0,120.0	0,120.0	000.0	100.0	0	
	Total		9,750.0	8,991.5	758.5	92.2	7	

Daily Attend	Daily Attendance Metrics (Ethnicity) 10/3/2022 - 10/21/2022 Total Records: 8									
Copy CSV TSV Print PDF										
School	<b>\$</b> Ethnicity	\$ Membership \$	Present \$	Absent \$	ADA \$	Absent Rate				
AGHS1		0,855.0	0,147.5	707.5	17.3	82.				
AGHS1	A	1,260.0	1,260.0	000.0	100.0	0.				
AGHS1	В	1,170.0	1,163.0	007.0	99.4	0.				
AGHS1	С	2,865.0	2,836.0	029.0	99.0	1.				
AGHS1	н	1,230.0	1,230.0	000.0	100.0	0.				
AGHS1	I	1,305.0	1,297.5	007.5	99.4	0.				
AGHS1	Р	1,065.0	1,057.5	007.5	99.3	0.				
	Total	9,750.0	8,991.5	758.5	92.2	7.				

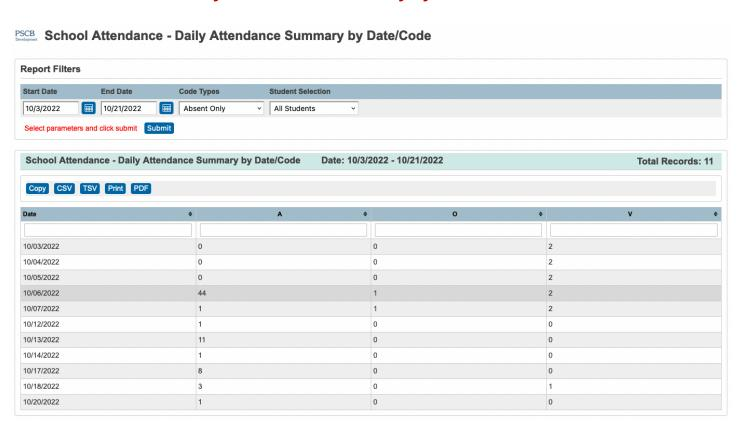
Daily Attenda	ance Metrics (Low Income)	10/3/2022 - 10/21/2022	Total Records: 3			
Copy CSV	TSV Print PDF					
School	<b>♦</b> Free/Reduced	Membership	Present \$	Absent \$	ADA \$	Absent Rate \$
AGHS1	Free/Reduced	0,075.0	0,071.5	003.5	95.3	4.7
AGHS1	Not Free/Reduced	9,675.0	8,920.0	755.0	92.2	7.8
	Total	9,750.0	8,991.5	758.5	92.2	7.8

#### **School Attendance - Daily Percent**

PSCB School Attendance - Daily Attendance Percent



### **School Attendance - Daily Attendance Summary by Date/Code**



## **School Attendance - Daily Attendance Summary by Date/Totals**

600.0

599.0

600.0

599.5

#### PSCB School Attendance - Daily Attendance Summary

650.0

650.0

650.0

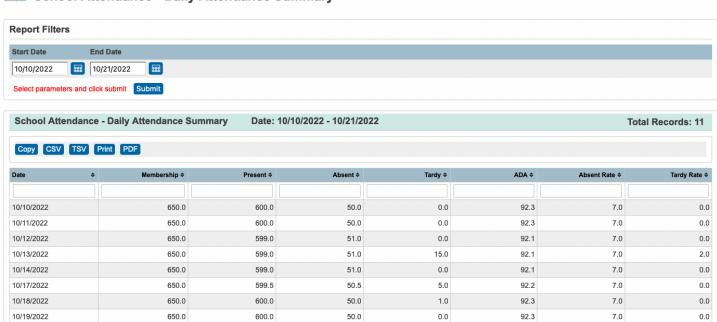
650.0

10/19/2022

10/20/2022

10/21/2022

Average



50.0

51.0

50.0

50.4

0.0

0.0

0.0

2.1

92.3

92.1

92.3

92.2

7.0

7.0

7.0

7.0

0.0

0.0

0.0